

Promotori dell'evento

Partner & Collaboratori

















## **ECOSYSTEM MARKETPLACE**



### **About Forest Trends' Ecosystem Marketplace**

Forest Trends works to conserve forests and other ecosystems through the creation and wide adoption of a broad range of environmental finance, markets and other payment and incentive mechanisms.

Our Ecosystem Marketplace initiative is the leading global source of information on environmental finance, markets, and payments for ecosystem services.

www.ecosystemmarketplace.com











## THE ECOSTAR PROJECT



#### Nature-based business models: Research and assessment of needs

Objectives: Develop a knowledge base on entrepreneurship and innovation in the field of marketing and economics of ecosystem services and biodiversity for ECOSTAR training materials

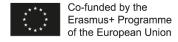
- Innovation report: Factors influencing innovation and entrepreneurship in nature-based initiatives
- 2. Case studies: Best practice in business models
- 3. European market outlook reports: High-level review of market activity and direction

www.ecostarhub.com









## **SCOPE & METHODOLOGY**



### **European Market Outlook Reports**

## Scope

- 1. Voluntary carbon offsets (European buyers & sellers)
- Watershed investments: PES, public agri-environmental subsidies, collection action funds (compliance and voluntary)
- 3. Biodiversity offsets and compensation (compliance and voluntary)

#### Methods

 Three confidential surveys of project developers and other suppliers (brokers, retailers) in conducted in February-May 2016, supplemented by interviews and desk research

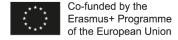
Our methodology is conservative and likely underestimates actual market activity

We only report what we can confirm with a primary source











## **Authors & Contributing Authors**

Lucio Brotto, ETIFOR

Ariadna Chavarria, UNIPID/ETIFOR

Kelley Hamrick, Forest Trends

Alessandro Leonardi, ETIFOR

Franziska Ruef, Forest Trends

**Jens Abildtrup**, French National Institute for Agricultural Research

Giulia Amato, ETIFOR

**Jose Barquín**, University of Cantabria Institute of Environmental Hydraulics

Marc Benoît, French National Institute for Agricultural Research Julien Fiquepron, French National Institute for Agricultural Research

**Serge Garcia**, French National Institute for Agricultural Research **Julia Grimault**, I4CE


Claire Montagné-Huck, French National Institute for Agricultural Research

Colm O'Driscoll, ETIFOR
Ignacio Pérez-Silos, University of Cantabria Institute of
Environmental Hydraulics
Vicky West, UK Forestry Commission



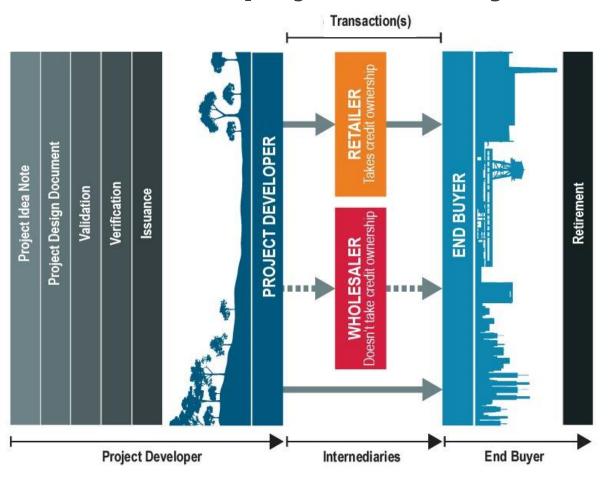








#### The carbon project offset cycle



Carbon offsets are **quantified emissions reductions** from activities that reduce or avoid emissions, such as planting trees or improving energy efficiency. They are measured in tCO<sub>2</sub>e.

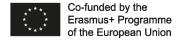
Project developers must complete a series of steps before they can sell offsets.

- PIN/PDD: Project plans, methodology, and technical issues
- Validation: Third-party approval of project design
- Verification: Quantifying actual emissions reductions against a third-party standard
- Issuance: Offsets are issued by a standards body











#### Overview: Offset price, volume, and value

Scope:

Voluntary carbon offsets

**Responses:** 

59 organisations headquartered in Europe selling offsets from voluntary <u>carbon projects located throughout the world</u> 8 organisations headquartered in Europe selling offsets from voluntary <u>forest carbon projects located in Europe</u>

### Market Size and Average Price of Voluntary Carbon Offsets Sold by European Organizations, 2015

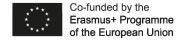
	Offsets from Projects Based Worldwide	Offsets from Forestry Projects Based in Europe
Volume	39.2 MtCO <sub>2</sub> e	285 KtCO <sub>2</sub> e
Value	€129.0M	€4.4M
Average Price	€3.2/t	€15.6/t

Notes: All prices and market values are volume-weighted to determine their significance.











## **Supply: Project location & project type**

Market Volume, Average Price and Value by Offset Project Types Based Worldwide, 2015

Project Types	Volume	Average Price	Value	
Afforestation/Reforestation	1.9 MtCO <sub>2</sub> e	€7.4/t	€14.0M	
Wind	5.4 MtCO <sub>2</sub> e	€1.5/t	€8.3M	
Clean cookstoves	1.8 MtCO <sub>2</sub> e	€4.3/t	€7.8M	
REDD+: Avoided unplanned	1.5 MtCO <sub>2</sub> e	€4.2/t	€6.2M	
REDD+: Avoided planned	4.3 MtCO <sub>2</sub> e	€1.1/t	€4.5M	
Market Values Average Dries and Value by Farest Carbon Offset Brainst Types Board in Furance 2015				


Market Volume, Average Price and Value by Forest Carbon Offset Project Types Based in Europe, 2015

Afforestation/Reforestation 285 KtCO₂e €14.7/t €4.2M











### **Demand: New European end-users entering the market**

Offsets Sold to European Buyers, by Buyer Experience, Type, and Sector

	TOP BUYER LOCATIONS			
	United Kingdom (29%); France (23%); Netherlands (22%); Germany (11%); Switzerland (6%)	United Kingdom (68%); Germany (30%); Italy (2%)		
	TOP PROJECT TYPES			
Worldwide	Forestry (65%); Renewables (22%)	Forestry (100%)		
Voluntary	BUYER TYPE			
Carbon Offsets Sold to	Retailer (76%); End-user (24%)	Retailer (10%): End-user (90%)		
European Organisations	BUYER EXPERIENCE			
Organisations	Returning (91%); New (9%)	Returning (68%): New (32%)		
	TOP BUYER SECTORS			
	Energy (40%); Finance & Insurance (15%); Food & Beverage (14%)	Transportation (75%); Energy (5%)		
	Ecosystem Marketplace  Università Decli Studi Di Papova	E T I F O R Co-funded by the Erasmus+ Programme		

European
Forest Carbon
Offsets Sold
to European
Organisations



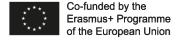
### **Outlook & Opportunities Post-Paris**

- The double-counting problem: Project developers look to market "climate impacts" instead of "carbon offsets"
  - Low rates of verification against third-party standards in Europe but many high-profile treeplanting projects
  - Buyers interested in marketing, multiple benefits
- Plan B: Nesting projects into landscape-level emissions reductions programs enacted at national or jurisdictional levels
- Monetizing multiple benefits
  - Integration of climate and forest certification standards
  - Alignment of indicators with Sustainable Development Goals
- Beyond markets: Corporate commitments tackle deforestation in the supply chain
- SRI & conservation finance: Billions are on the table waiting for bankable projects











### The concept of green infrastructure for water



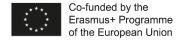
Healthy landscapes support a complex network of ecosystem services. Some of these services (like pollination) cannot be replaced with existing technology.

In other cases, integrating nature-based and built solutions for water treatment, storage, or delivery can reduce operating costs or prolong the lifespan of built infrastructure. For example, reforesting hillsides can limit sedimentation in a hydropower station's reservoir—protecting the turbines from damage and prolonging the life of the reservoir—and also provide immediate, direct benefits for rural communities nearby in terms of soil retention, reduced flood risk, or enhanced groundwater recharge.











#### **Watershed investments**



#### Scope:

- User-driven (payments for watershed services, collective action funds for watershed protection)
- Agri-environmental subsidies for watershed protection
- Water quality offsets


#### **Responses:**

40 organisations profiled through our survey Additional country-level information and case studies compiled with the help of an EU network of experts through COST Action project (CA15206) Payments for Ecosystem Services (Forests for Water)











## Overview: Value and area (all programmes and median)


## Mechanisms Tracked in This Report: Value, Area under Management, and Number of Operational Programmes in 2015

	Total Value, All Programmes	Total Area, All Programmes	Median Programme Value	Median Programme Area
Public subsidies for watershed protection	€5,668M	12.8M ha	€77.6M	417,020 ha
User-driven watershed investments	€39.4M	0.6M ha	€0.8M	3,500 ha
Water quality trading/offsets	n/a	n/a	n/a	n/a
TOTAL	€5,708M	13.4M ha	-	-











## Supply: Private landowners report a mix of activities

Table 2: Most Popular Interventions. User-Driven Watershed Investment Programmes


rabio 2: Most ropalar interventione, eser briveir viaterenea investment rogrammes				
	Intervention	% of Programmes (Number)		
	Agricultural or pastoral sustainable management	62% (21)		
(A) A	Grassland conservation	50% (17)		
3	Forest restoration or enhancement	50% (17)		
	Forest conservation	29% (10)		
₩.	Wetland restoration or enhancement	24% (8)		

Notes: Interventions are reported for total share of programmes implementing that intervention. Most programmes use a mix of interventions – thus percentages sum to greater than 100%.



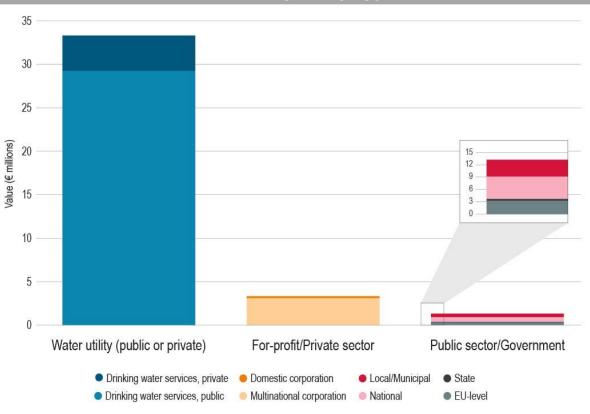






## **Demand: Water utilities lead among buyers**

**User-Driven Watershed Investments: Buyers by Type and Value Transacted in 2015** 







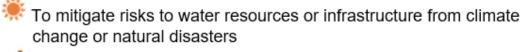


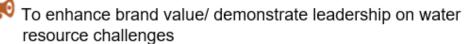




### **Demand: Across sectors, buyers driven by risk**

Table 4: User-Driven Watershed Investment Programmes: Buyer Motives by Sector				
Rank of motive		Public sector/ Government	For-profit/ Private Sector	Water Utility (Public or Private)
	1.	<b>※</b>	<b>=</b> 0	<b>#</b>
	2.	220	***	<u>îii</u>
	3.	<b>#</b>	r <b>ĕ</b> ş	<b>J</b> Š





To mitigate risks to water resources or infrastructure from landuse decisions in the basin

To deliver social co-benefits, such as sustainable livelihoods or drinking water access, delivered by project



To meet compliance with regulations

To address physical risks, such as declining water quality or supply disruptions affecting business model

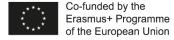
To avoid or reduce capital costs of drinking water or wastewater services














### **Outlook & Opportunities for Watershed Approaches**

- Water Framework Directive driving basin approaches, including stakeholder networks and basin-level knowledge – the building blocks of watershed investment!
- EU level policy supports for green infrastructure: GI Strategy; new funding including European Commission to contribute more than €300M in 2017 to Horizon 2020-funded projects demonstrating innovative nature-based solutions in cities and for hydro-meteorological risk reduction as alternatives to traditional built infrastructure
- New national-level strategy and guidance on green infrastructure investment on the way:
   Germany, Denmark, Sweden, Italy, Spain
- English & Welsh water companies blaze the learning curve & win over regulators but will UK remain the frontrunners in catchment approaches?
- Europe a leader in corporate water stewardship and private water risk management new European Water Stewardship Standard has been piloted for basin planning efforts in Belgium, France, and Germany and platform for collective action for water stewardship in the agricultural sector



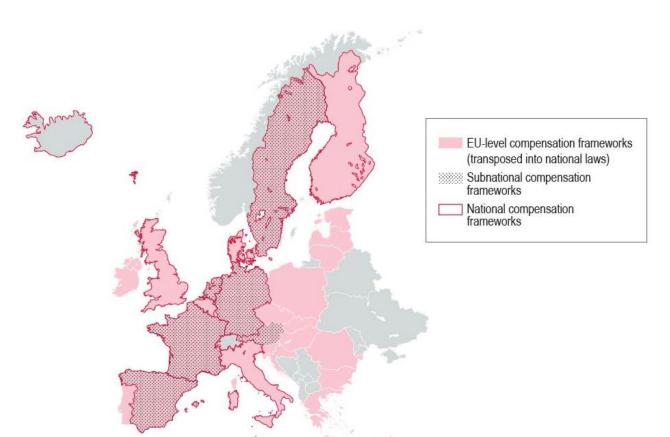








### Overview: Offsets & compensation frameworks in Europe



#### Scope:

- One-off offsets: Actions undertaken to compensate for residual adverse impacts to biodiversity directly by the party responsible for those impacts (or a subcontractor)
- Financial compensation: The impacting entity might instead set aside funds for biodiversity management or protection, or make a financial contribution to an existing environmental fund—a practice referred to in this report as financial compensation.
- Habitat banking: Impacting entity buys offset credits from a mitigation bank operated by a third party that has already carried out advance mitigation, e.g., actions to restore, enhance, create, or protect biodiversity values prior to any negative impacts from development.

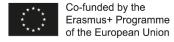
#### **Responses:**

65 compliance programmes / 180 projects



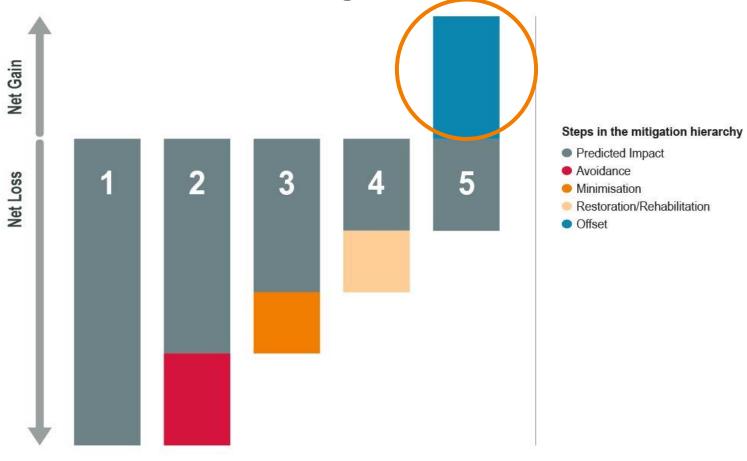








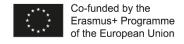
Report looks at offsets & compensation within the mitigation hierarchy framework













## Supply: Nearly 74k ha implemented; hundreds of projects

Figure 4: Projects by Compensatory Mitigation Type, Number, and Impact in 2015

## Offsets and Compensation Projects

Type

**ONE-OFF OFFSETS** 

FINANCIAL COMPEN-SATION

**BANKING** 

Number

Impact

49

implemented projects 5

projects in development 67

implemented projects

37

nplemented projects

22

projects in development

66,796 ha

77 ha

21 ha

7,215 ha


46,826 ha





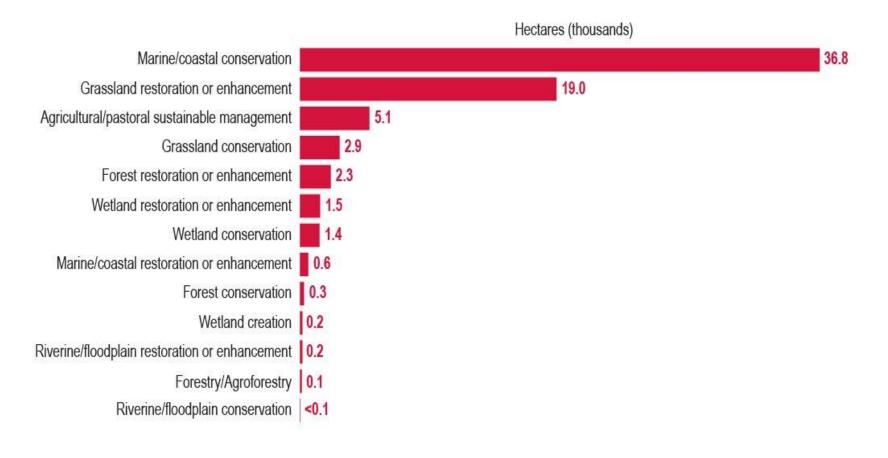








### Supply: Projects focus on marine/coastal; grasslands habitat





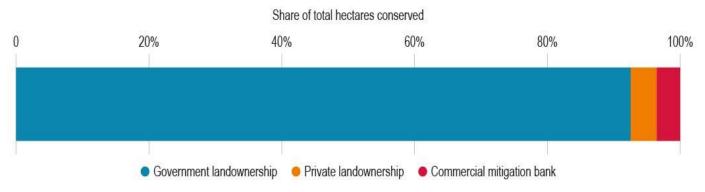








### Supply: Public lands & permanent protection are the standard



Share of Offsets and Compensation Projects' Land Area Conserved by Land Ownership Type, 2015

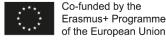
Project Protection Duration by Number of Projects and Hectares Protected, 2015













## Demand: Infrastructure sectors driving offsets & compensation demand

Buyers by Location, and Buyer Sectors by Value, Number, and Average Project Size Funded

#### **Top Sectors by Share of Buyers**

Transportation/Shipping (public sector): 24%
Local/Municipal government: 15%
Energy generation/distribution: 12%
Industrial Processes (non-energy): 9%
Energy extraction: 9%


#### **Average Project Size, by Buyer Sector**

Energy generation: 15,014 ha
Transportation/Shipping (public sector): 7,789 ha
Transportation/Shipping (private sector): 537 ha
Energy extraction: 175 ha
Local/Municipal government: 37 ha











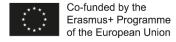
### **Outlook & Opportunities**

- **EU No Net Loss initiative:** An impact assessment study of No Net Loss policy options in 2016 suggested that achieve NNL, some form of mandatory offsetting measures would be necessary though public opinion on offsets remains ambivalent.
- Lack of transparency a limiting factor in demonstrating effectiveness and fixing problems. Little information available to the general public about how these mechanisms actually are working on the ground.
- Natural Capital Financing Facility: In pilot phase NCFF has a €125M budget for loans and investments for "bankable" projects making a business case for ecosystem-based approaches to natural resources and climate adaptation challenges. In 2017, NCFF inked its first loan agreement with Rewilding Europe Capital, an enterprise financing facility based in the Netherlands.
- Habitat banking seeks to grow market share:
  - Pilot efforts in France, Spain, the Netherlands, and the UK have met with mixed success, with bank developers
    citing a lack of regulatory drivers and clear guidance behind weak demand. In France and Spain, forthcoming
    regulations and guidance seek to streamline permitting processes and ensure that offsetting requirements are
    equivalent for banks and one-off offsets.
  - Meanwhile in **Germany**, where banking is well-established but an estimated 80% of banks are publicly managed, there are new signals that private sector actors are interested in developing more banks.









## MARKET OUTLOOK



#### **Stay connected!**

Join ECOSTAR's network to get connected to entrepreneurs or business & scientific mentors

Learn more about the Nature Accelerator

www.ecostarhub.com

#### Thank you!

Genevieve Bennett
Forest Trends' Ecosystem Marketplace


gbennett@forest-trends.org

www.ecosystemmarketplace.com












### Co-benefits: Benefits for jobs, biodiversity, communities

Total number of programmes reporting



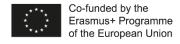
- infrastructure improvements, e.g., new buildings (United Kingdom)
- Organic agriculture certification resulting in increased price premiums (Italy)
- · Construction of a methanisation unit to turn cattle manure into biogas for local villages and fertilizers for grasslands (France)
- Organic agriculture certification resulting in increased price premiums and guaranteed procurement from buyer for organic products (Germany)

- flood/erosion control (Belgium, France, Germany,
- Programmes provide habitat protection for species affected by climate change (Germany, United Kingdom)
- · Programme activities enhanced food security (the Netherlands)
- Farned income from watershed investments. increased community resilience (Germany, the Netherlands)











# European Market Outlook

ECOSTAR LAUNCH | ROME

**Genevieve Bennett** 









